

**December Program** The December meeting promises to be really eventful. As mentioned elsewhere in the newsletter, if you want to participate in this year's fabric exchange, be sure to bring plenty of six inch squares of fabric in blue(s). Representatives from Hospice will be on hand to accept quilts from this year's highly successful Community Quilt Project. And the "Mystery Program" will happen *early* in the meeting—followed by the break and the regular "business" of show-and-tell, door prizes, and so forth. Don't be late!

<u>\*\*\*\*\*\*\*</u>\*

## Reminder! Bring Those Totes!

Don't forget to bring your spare canvas or heavy-duty plastic tote bags to the December meeting so they can be part of the December bag exchange in Tanzania, Africa. If you have questions about the bag-exchange program talked about at the last meeting, please contact Gretchen Beckert at 571-1622, or Email her at <moodle93117@yahoo.com>.

## Upcoming 2006 Lectures and Workshops

<u>February</u>: **Sue Nickels** returns to Santa Barbara to speak to us on **Following The Tradition – Machine Quilting.** The workshop she will be teaching is **Exploring Machine Stipple Quilting**: *All levels.* Free motion quilting is explored for background areas and all over surface designs. Ways to vary traditional stipple quilting will be practiced as well as fun alternatives. Some alternatives will include loopy meandering, psychedelic stippling, and curvy crosshatching. If you are looking for interesting ways to make your machine quilting different from the crowd, this will inspire you. Some free motion quilting will be reviewed then jump into the fun with new ideas. More about Sue Nickels can be found at www.suenickels.com

<u>March</u>: Quilt artist **Carol Anne Grotrian** will present **Quilts With A View: The New Landscape Tradition** at our Guild meeting. Her workshop the following day is **Picture Perfect Piecing** Start piecing a picture quilt with gentle curves and easy corners. Move on to adventurous hairpin turns and jagged peaks. Learn when to sew by hand or machine. Students will piece a landscape study from templates designed to cover the basic and advanced techniques Carol Anne uses to make her quilts. Her website is www.carolannegrotrian.com

<u>April</u>: **Lujean Seagal** will join us to present her lecture and workshop both entitled **Beyond Border Boredom**. The lecture will show us how to take an ordinary group of center blocks and transform them into an extraordinary quilt. Lujean says this workshop is her most popular and includes study of various borders and a 20-page workbook. We discuss the elements of different borders. Students will bring a UFO block or other center block to make a small wall hanging using new border designs. Discussion will be held on how to make a border fit your quilt and how to pick a design for your project. Students are encouraged to bring unfinished quilt tops in need of a border to discuss and employ various options. Visit her website at www.lujeanquilt.com

Sign-ups for each workshop begins two months prior and we expect these excellent teachers to sell out quickly, so be sure to see Dorothy Fitch at the December meeting to sign up for Sue Nickels in February.

# President's Message

The holiday season seems to come earlier and earlier each year. Here I am writing before Thanksgiving and I understand Craft Essentials has all their holiday fabric on sale and any other store you visit is well into the season. My husband's favorite Pfeffernusse cookies are once again on the shelf in Trader Joe's so I know Christmas is coming. My Christmas and Thanksgiving came early with a wonderful visit from all of the family at that fine birthday celebration. I understand the November meeting and workshop were outstanding and Lora Martin did a super job of running things. Thanks, Lora. I also heard the new slate of officers went through and you are going to put up with me for another year.

The December meeting should be fun. We'll have our surprise program, the blue fabric exchange, and many, many quilts to look at. We'll be seeing quilts from Norah McMeeking's book, Marie Webster quilts, and the Hospice

#### quilts so many of us worked on. To me, however, the most special thing about the December meeting is a chance to wish all of you a happy holiday in person.

I want to thank all the members who have worked so hard this year to make our guild the strong group it is. There never seems to be a problem in getting someone to do a job. You are also a group with a lot of good ideas and not only do you present your ideas but generally volunteer to implement the project. We have a full slate ready to start 2006 thanks to Liz Turner's efforts.

Hopefully I will see all of you in December to wish you Happy Holidays. The January *Coastlines* will arrive after the start of the New Year – so let me be among the first to wish you a happy and healthy New Year. And one final note - have you started on your show quilt yet?

-Betty Kelley

#### 

## Membership Renewal Time

It's time to renew your membership! Look for the application in *Coastlines*. Please note dues are now \$30. Kudos to Dorothy Oksner, who was the first to pay her dues this year!!

## **Call for Volunteers**

The Santa Barbara Historical Society, in conjunction with their quilt exhibits at the Museum, has put together a wonderful program "History in a Trunk" to be used in the elementary schools in our area. The Historical Society is looking for volunteers to help in bringing this program into the schools. The program incorporates the historical aspect of quilts as well as providing hands-on activities for the students. The California Quilt is featured as part of the program and some of the activities are similar to the ones used in that project in the schools. An orientation for volunteers is planned for early January - date to be announced. If you are interested in helping to present this program please call me at 692-0075 or Email gbkelley@cox.net. I hope we will have some volunteers as it is an excellent opportunity to volunteer some time telling others about the art we love. Betty Kelley

#### **Community Quilts**

We will be presenting over 150 lap quilts to Hospice at this month's meeting. Thanks to all of you who have donated your time, creativity, fabric, batting, and love to this project.

Check your stashes for baby and children's fabric for next year's community quilt project.



December 2005



# Ellen Anne Eddy Thread Magic II January 13, 2006 Workshop

# **Class Outline**

- Discuss quilt design
  - Show personal work
  - Discuss inspiration and source books
- Draw up design
- Discuss fabric and thread choices
  - Metallics, flat, round, and flecked
  - Rayons
  - Choosing background fabric for embroidery
- Quilting demo, thread shading and stitch techniques
- Discuss technique choices
- Choose threads
- Begin embroidery
- Discuss blocking piece
- Discuss placement of appliqué into the piece
- Demo reverse appliqué technique to prepare a background for appliqué
- Prepare surface for appliqué
- Demo appliqué of finished work and embellishment of background using alternative threads from the back

# Supply List

- 1/2 yard fabric for top and embroidery (hand-dye available)
- 9"x22" Piece of Fuse a Shade or Style a Shade ( thick iron on Pellon)
- Solvy (optional)
- Nylon Tulle' (optional)
- Decorative threads; metallics, rayons, irridescents, both thick and thin.
- Monofilament nylon thread

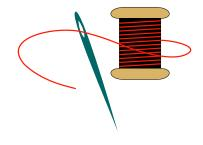
# Tools

- Embroidery hoop for sewing machines
- Sewing machine with darning foot
- #90 topstitching needles
- Extra Bobbins (5-10)
- 1 pair, scissors
- Lo Ran Needle threader
- Chenille needles (large eyed needle with a sharp point)

Ms. Eddy will have the hard-to-find items with her for purchase. She knows that the Fuse-A-Shade, especially, is difficult to locate.

0





My how you'v

It takes a few extra rolls to make a good

0

nid-section.

grown.



# **COASTAL QUILTERS GUILD**

#### 2006 MEMBERSHIP APPLICATION

Annual Guild membership runs from January 1 through December 31. To renew your Guild membership for the calendar year 2006, or to join the Coastal Quilters Guild, please complete this application form and attach it to your check for \$30.00 annual dues. **This form** *MUST* **accompany your check!** 

You may bring your completed form and payment to any Guild meeting and drop it off at the MEMBERSHIP TABLE (table near entrance), *or* mail your form and check to:

(I)

Nancy Wood, 2251 Stanwood Dr, Santa Barbara, CA, 93103

1/	$\sim$	$\sim$ I

To receive the FEBRUARY NEWSLETTER and be in the directory, your application must be received by JANUARY 12!

Please PRINT clearly! If the information is the same as in the 2005 directory, also check **"Same as 2005"** box. Be sure to write your **NAME** on the application.

Renewal	Same as 2005	Nev	w Member	
Name:(LAST	)	(FIRST)		
			Birthday (Month/Day):	
Iome phone:	Work phone (option	al):	Cell (optional) :	
			<b>your Guild newsletter by e-mail?</b> postage and printing costs for the Guild!)	
			Other COASTAL QUILTERS GUILD, IN	
Our 1	nembers are our most imp	ortant resource!	Please check any that apply:	
I would enjoy writing s	hort articles for newsletter			
I can host a guest speal	ker occasionally. Please note if y	ou have any pets, o	or if someone in your house smokes	
I am willing to help at	local special events.			
			e area if you have a preference) Graphics Other	
Iembership committee reco		Database		
	rd only: Date payment rec'd:	r		



**Events Around California** for the complete SCCQG Events Calendar, visit http://www.sccqg.org **November 16-December 3: Los Angeles Fiber Artists** will be having an exhibit at the VIVA Gallery - 13261 Moorpark St. Sherman Oaks, CA 91423. *Opening Reception Saturday, November 19, 2005 1-4 PM; Panel Discussion:Collecting Fiber Art Sunday, November 27, 2 PM*, Show information contact Joanell Connolly: 714/893-4352 **November 20, 2005 - January 22, 2006: Victorian Patchwork: Applique** *and Crazy Quilts,* Santa Barbara Historical Museum, 136 East De La Guerra Street, Santa Barbara, CA 93101 Admission Free. **Museum Hours:** Tues.- Sat. 10 AM-5 PM, Sun. 12-5 PM, Closed Mon. Telephone (805) 966-1601. Website: http:// www.santabarbaramuseum.com

**December 3:** Join the Traveling Quilters for our 6 th Annual Mystery Trip. Yes, it will have a holiday theme, but beyond that, you'll have to trust that a good time will be had by all! For information, please contact Sue Glass at <golarry@aol.com>

# Advertising

If you are a member of the Coastal Quilters Guild and you sell products or services relating to quilts, you can be listed in this section of our newsletter. Your listing is free, and special attention will be paid to members offering discounts, "stash" cards, classes, or sale events. Please send your information to Newsletter Editor, PO Box 6341, Santa Barbara CA 93160. For specific questions, please e-mail Leslie Hogan at redduckmusic@earthlink.net.

#### $\checkmark$ = Stash Card $\clubsuit$ = Discount to Guild Members $\diamondsuit$ = Sale Event $\varkappa$ = Classes Offered

#### Baron's Fabrics **#**

379 Carmen Road Camarillo, CA 93010 www.baronsewfab.com 482-9848

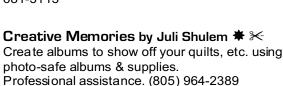
#### Blue Island Quilts $\checkmark$ $\asymp$

5140 Hollister Avenue (Magnolia Shopping Center) Santa Barbara CA 93111 683-0112

# Storting

187 S. Turnpike Santa Barbara CA 93111 681-3115

Craft Essentials \*



www.creativememories.com/jshulem

#### Grant House Sewing Machines $\bigstar$

5152-A Hollister Avenue (Magnolia Shopping Center) Santa Barbara CA 93111 967-3680

#### Linda Karppinen

Quilt Appraisals www.qalinkarp1@aol.com 563-0817



Nancy King Santa Barbara Custom Quilting www.sbcustomquilting.com 687-2063

#### Quilt Ventura 🗸 🔀

4572 Telephone Road, #908 Ventura CA 93003 www.joey@quiltventura.com 658-9800

**Note:** Members of the Coastal Quilters Guild are entitled to run one free "classified ad" a year in the newsletter. If you have a special need or an item you wish to sell, contact the Newsletter editor for details. No other commercial advertising will be accepted.





# JANUARY BLOCK OF THE MONTH



# Snowflakes



The guild's newest satellite group, "Sew-It-Alls" has volunteered for Block of the Month 2006. Our hope is that while making block(s) for the guild meeting each month, you will make at least one extra for yourself. We will keep all block sizes at 9 1/2" (unfinished) and the consistent theme of "winter holiday" throughout the coming year. With the extra blocks, you'll be well on your way to creating a new keepsake quilt or a perfect gift for next year. Take advantage of sales this month to stock up on holiday fabric and notions!

January's block brings back memories of folding and cutting paper snowflakes by using the same technique with fabric. Directions are minimal. The potential for fun is unlimited. Make it quick by fusing your snowflake onto a background. Enjoy hand appliqué? You control the difficulty and time involved by the complexity of the cuts. Looking for a way to practice some of the techniques you learned at workshops this year? Machine stitch your snowflake with glittery thread or embellish with beads and buttons.

For hints on folding and cutting, go to: www.highhopes.com/snowflakes.html.



Background: your choice of color

10" square - cut 1 (cut larger to allow for shrinkage when appliquéing)

#### Snowflake: white-on-white

8" square - cut 1 (or make multiple smaller snowflakes)

# Remember to leave a seam allowance if you plan on needle-turning!

Fusing: Apply fusing to snowflake square. Fold and cut as desired. Press to background following manufacturer's directions.

Template: Make a paper template then refold it. Spray starch snowflake fabric for crisper cuts. Fold fabric the same way the paper was folded. Press after each fold.

Lay the folded paper template over the fabric and cut around the template. Machine or hand-stitch the snowflake in place.

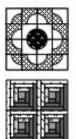
Square up the block to 9 1/2" unfinished.

Questions? Diana Hamilton 962-2916 (dianalee27@msn.com)






The 10 week Adult Education Winter 2006 quarter: Monday, January 9th through Saturday, March 18th. No classes: Mon 1/16, Fri 2/17, Sat 2/18, Mon 2/20.



#### **Beginning Quiltmaking**

A course for those who have never quilted and for those who want to sharpen their basic skills. Learn the fundamentals of quiltmaking while constructing a sampler quilt. Covers traditional and contemporary techniques of piecing, appliqué and quilting.

Jan. 10, 10 Tuesdays, 9 am-noon Room T2, Wake Center, \$10 Fee



#### **Baby Quilts**

Welcome the new little bundle of joy with a cozy and cuddly crib quilt. You'll enjoy stitching up these quick and easy baby quilts, while learning some basic quiltmaking techniques for cutting and piecing. Patterns and concise instructions will be provided for a number of little quilts that are sure to delight the baby for years to come. At least one course of Beginning Quiltmaking or the equivalent required. Jan. 12, 10 Thursdays, 9 am-noon Room T2, Wake Center, \$10 Fee



#### Quilter's Workshop

You'll enjoy three hours of uninterrupted quilting bliss! Join friends in this non-structured class to complete projects from other quilting classes. Take advantage of the large tables to baste quilts or use the Bernina machines to do some machine quilting. At least one course of Beginning Quiltmaking or the equivalent required. Jan. 13, 8 Fridays, 9 am-noon Room T2, Wake Center, \$10 Fee No class 2/10 and 2/17.



## Welcome new members!

Kathe Hines 927 San Pascual Street SB 93101 965-7998 Leslie Wilson 3840 Sunset Road SB 93110-1541 687-0092 Email: lassen.lass@verizon.net



# 2005 Guild Officers and Appointed Committee Chairs

#### *Elected Officers* President

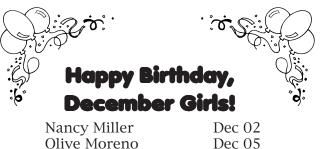
Liecieu Officers				
President	Betty Kelley	692-0075		
V P- Current Programs	Penny Odom	563 4979		
V P- Future Programs	Linda Cassirer	565 0588		
	Lora Martin	966 3685		
Recording Secretary	Dorothy Oksner	684 3048		
	Rochelle Schneider	964 4818		
Corresponding Secretary	Robin Ruge	966 5882		
Treasurer	Marilyn Martin	967 6821		
Parliamentarian	Liz Turner	967 0741		
Workshops	Dorothy Fitch	968 2837		
Committee Chairs				
Coastlines Editor	Leslie Hogan	964 0308		
2005 Opportunity Quilt	Angela Moll	683 6622		
	Robin Ruge	966 5882		
	Judy Gorrindo	682 6592		
Challenge Quilt	Oleta Bennett	964 2114		
	Barbara Franklin	969 4082		
Community Projects	Marty Frolli, JoAnn Dovgin			
Refreshments	Mary Iorio, Naomi Hicks			
	Jean Farnsworth			
2006 Opportunity Quilt	Diane Eardley, Cynthi	ia Manzer		
Block of the Month	Becky Galup, MaryAn			
Coastlines Distribution	Pat Bates			
Coastlines Layout	Peter Glatz			
Door Prizes	Jean McCaffrey, Francine Smith			
	Ky Easton			
Historians	Doris Gilman, Betty Libbert			
Librarians	Laura Nanna, Heather Georgakis			
	Kathy Laabs	-		
Membership	Nancy Wood, Arla Wa	ardell		
Satellite Groups	Monte Farris			
Scholarships	Nola Ferguson			
SCCQG Representative	Susan West			
Special Events	Joann Conklin			
Webmaster	Megan Miley			
Welcome Committee	Lena Scharfeld, Nanc	y Snyder		
	Judy McCartney	. <b>.</b>		
Workshops	Judith Nybakken			
-	-			

# November's Lucky Prize Winners:

Linda Sepulveda Ing Welker Norah McMeeking Ulla Sigurdson Heather Georgakis Gretchen Beckert

#### Thanks to our generous Donors:

Grant House Craft Essentials Creation Station Quilters Dream Quilt Shop, Pasadena Classic Cottons Keepsake Quilting Telegraph Road Studio Blank Textiles Bali Fabrics Two Member Donations



Rancy Finner	DCC 02
Olive Moreno	Dec 05
Diane Davis	Dec 05
Susan Carty	Dec 06
Lupe Dwyer	Dec 10
Edalee Keehn	Dec 10
Ulla Sigurdson	Dec 12
Susan Italo	Dec 14
Diana Iler	Dec 21
Carol Boyce	Dec 23
Ranell Hansen	Dec 23
Penny Odom	Dec 24
Mariel Hawel	Dec 25
Barbara Ervin	Dec 26
Dundie Schulte	Dec 27
Joanna Taylor	Dec 27





# **THIS MONTH**

#### December 8 Guild meeting 7 PM Mystery Program & square exchange!

- \* Wear name tags
- \* Return Library books
- \* Sign up for refreshments for January

**December 15** Board meeting at Maravilla **December 16** Newsletter deadline for January

Guild meetings are held on the second Thursday of each month at 7:00 PM at St. Andrew's Presbyterian Church, 4575 Auhay, Santa Barbara, CA.

Please carpool, parking is somewhat limited. Coastal Quilters Guild of Santa Barbara and Goleta is a nonprofit, educational and charitable organization. The purpose of the Guild is to educate its members about the history and preservation of the art form of quilt making and its related topics; to learn new techniques and improve skills; and to inform the community at large about our quilt making heritage. **Coast***Lines* Newsletter

This is a monthly publication. Newsletter articles will be accepted up until the 16<sup>th</sup> of December for the January issue.

Send articles to Editor: Leslie Hogan 475 Los Verdes Santa Barbara, CA 93111 e-mail: redduckmusic@earthlink.net **—** 



#### NEW MEMBERS AND MEMBERSHIP RENEWALS:

Mail your membership form, check or money

order for \$30 payable to: Coastal Quilters Guild, Inc. Attention: Membership P.O. Box 6341 Santa Barbara, CA 93106



Guest fee: \$5.00





ИОИ РКОFIT ОRG. U.S. POSTAGE SANTA BARBARA, CA 988 PERMIT No. 688 688